'GAG..Ging' Bacteria as a novel treatment for Recurrent Urinary Tract Infections?

Newcastle University

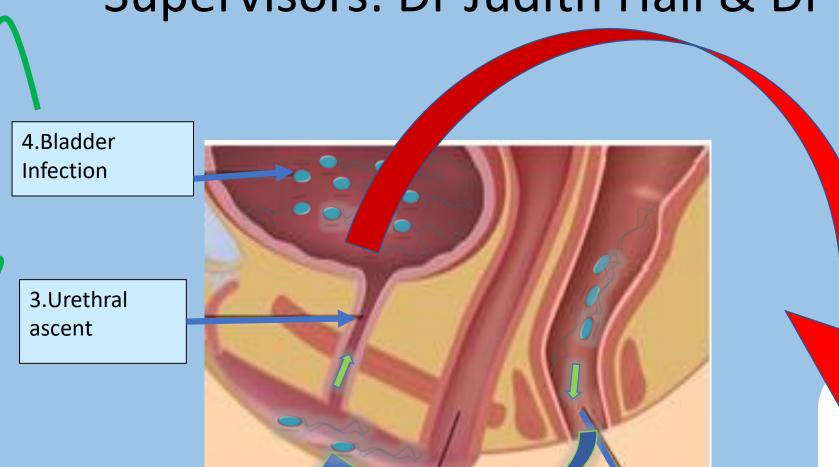
Biomedical Sciences

Introduction I

- Urinary tract infections (UTIs) are a common bacterial infection affecting up to 50% of women during their life-time¹.
- Majority of infections are caused by Escherichia coli (UPEC) which originate in the bowel and contaminate the urinary tract (Figure 1)
- 1: 4 women will suffer from recurrent infections (rUTIs: up to 3 per year) that require repeated antibiotic treatments
- These treatments have resulted in antimicrobial resistant microbes that clinically are driving 'antibiotic stewardship' directives
- These directives encourage the reduced use of antibiotics and development of new non-antibiotic therapeutics²
- **Project Aim: Can we exploit natural bladder** protection agents i.e. Glycosaminoglycans (GAGs) as treatments to block bacteria infecting the bladder?

Alice Hiorns*

Supervisors: Dr Judith Hall & Dr Phillip Aldridge

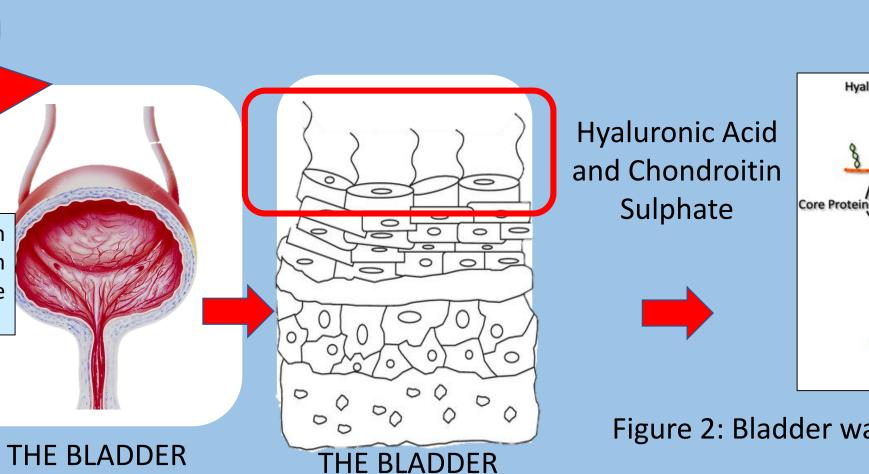


2. Peri-urethral colonisation by UPEC.

Figure 1: Potential infection mechanism in females

Introduction II

- The bladder wall contains GAGs such as hyaluronic acid and chondroitin sulphate that act as a protective barrier and stop bacterial infections (Figure 2)
- An alternative therapy for rUTIs focuses on self-administered bladder installations containing GAGs to thicken the bladder wall



WALL

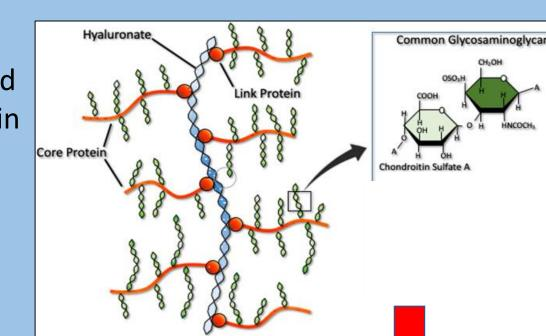
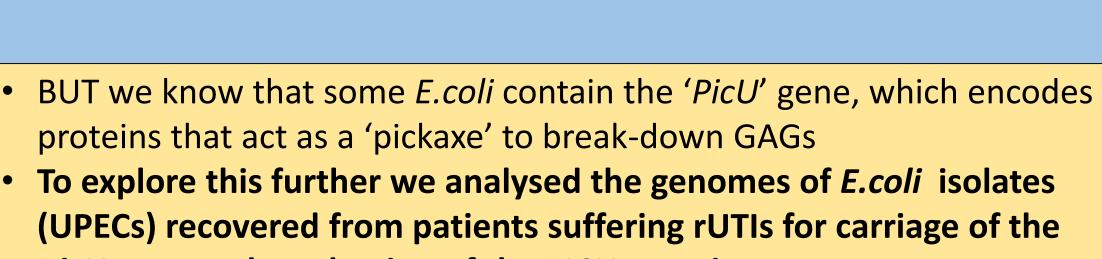
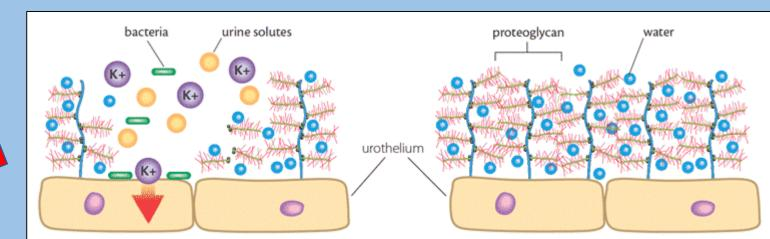


Figure 2: Bladder wall and GAGs.






RESULTS:

- Two *E.coli* isolates producing PICU were 3373 and **U55**
- Two *E.coli* isolates not producing PICU were 3439 and U15



Isolates 3439 & U15 PICU –ve



proteins that act as a 'pickaxe' to break-down GAGs To explore this further we analysed the genomes of *E.coli* isolates

1.UPEC originating from

the bowel migrate from

the bowel towards the

uro-genital tract

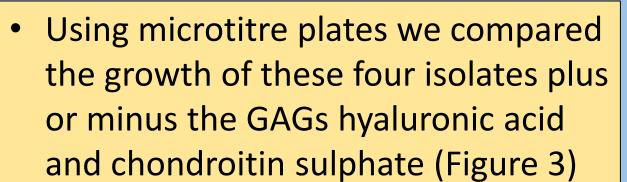
(UPECs) recovered from patients suffering rUTIs for carriage of the PicU gene and production of the PICU protein.

Conclusions

- No *E.coli* isolates grew in media containing GAGs hyaluronic acid and chondroitin sulphate
- Bacterial (*E.coli*) growth was detected only in presence of glucose.

Summary

- Data support further studies into use of GAGs hyaluronic acid
- and chondroitin sulphate as a potential novel antimicrobial treatment in preventing and treating rUTIs



- No bacterial (E.coli) growth
- Bacterial growth

